#### 10.2 TIME PLEASE!

Objective: Telling the time.

#### Instructions

- 1. Set up a large clock face on the floor/ground, numbered 1 to 12 in a circle, plus 5-minute cards below each hour number (5 past to 55 past)
- 2. Print and cut up the time cards on the resource sheet provided. Alternatively, read them out, one at a time
- 3. Pick a card at random
- 4. Make the time by using the two arms of a jumper as the hands on your clock face, pointing from the centre of the clock
- 5. Ask an adult to check the time on the clock is correct
- 6. Continue until you have made all the times on all the cards.

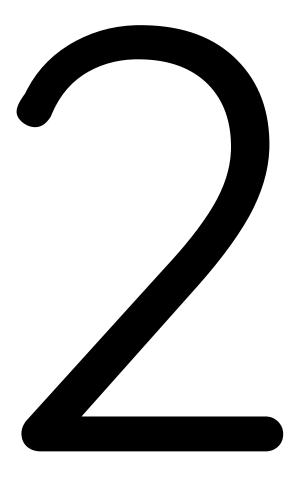
#### Challenge

Find the difference between any two of the times on the cards, in hours and minutes.





















#### **Homework Guide Parents**

#### **Dear Parents**

Welcome to the Teach Active homework activities. Here you will find dozens of different activities for each year group, all designed to complement your child's learning in school, in a fun and actve way.

Simply click on homework, select your child's year group, then the area of maths and a choice of actvites will be there. You can download them as PDFs, print them, or view them on your tablet or device.

We have tried to allow for different settings and home environments. Most activities can take place indoors or outdoors. There is a minimal amount of equipment needed. This will either be things you will have at home, such as dice or a stopwatch on your phone, or cards and help sheets that can be printed off at school or home. Number cards could even be made at home. Generally, the bigger the space your child can use, the better - they'll be getting more exercise that way.

Each Homework Activity Card has a key learning objective, a fun title, what you need, detailed instructions, an extension (challenge) activity, what to record for the teacher, a healthy fact, survey question and exercise challenge. Plenty to get on with!

Your teacher may set particular activities for the class or your child regularly, or you may choose to select different activities for your child as the time and circumstances suit, maybe in the school holidays, for example.

#### **Happy Homeworking!**





